

SedonaOffice Accounts Payable Check Printing Forms

March 2021

Confidentiality Statement

All information contained in this document is provided in confidence and shall not be published or disclosed wholly or in part to any other party without the expressed prior written permission of Bold Group. It shall be held in safe custody at all times. These obligations shall not apply to information which is published or becomes known legitimately from sources other than Bold Group.

Acknowledgments

The information contained in this document represents the current view of Bold Group on the issues discussed as of the date of publication. Bold Group must continuously respond to the changing market conditions; therefore, it should not be interpreted to be a commitment on the part of Bold Group. Bold Group cannot guarantee the accuracy of any information presented after the date of publication.

This paper is for informational purposes only. The system descriptions and diagrams contained within should be used as guidelines only. Each Bold Group installation might require modifications to meet specific requirements. BOLD GROUP MAKES NO WARRANTIES, EXPRESS, OR IMPLIED IN THIS DOCUMENT.

Microsoft and Windows are either registered trademarks or trademarks of Microsoft Corporation in the United States and/or other countries. Likewise, the other products, services, and company names referred to in this document, to include all trademarks or registered trademarks of their respective owners, are all hereby acknowledged.

Copyright

© 2003 – 2021 Bold Group. All Rights Reserved.

Registered Office: 4050 Lee Vance Drive, Colorado Springs, CO 80918 USA

CONTENTS

ABOUT THIS DOCUMENT	4
CHECK PRINTING FORMS OVERVIEW	5
Sample Standard Check Forms	6
CS04 Form (Deluxe Top)	6
CS05 Form (Deluxe Middle)	
CS06 Form (Deluxe Bottom)	8
SAMPLE CUSTOM CHECK FORMS	9
CC01 Form	9
CC03 Form	
CC04 Form	11
CC05 Form	12
CC06 Form	13
CC07 Form	
CC09 Form	
CC10 Form	
CC11 Form	
CHECK STOCK ORDERING FORM	18

About This Document

This document provides examples of accounts payable check printing forms that are available in SedonaOffice.

Check Printing Forms Overview

The SedonaOffice Accounts Payable module allows users to print checks directly from the application. There are three standard three-part checks available to all SedonaOffice customers. There are also several custom check forms available. Each of the custom forms was developed for a specific SedonaOffice customer. Your company may use any of the custom forms, however, if the customer for whom the form was designed, commissions us to make any changes, we do not notify the entire SedonaOffice customer base of said changes. Basically, using custom check forms is at your own risk.

The three standard SedonaOffice check forms are designed to print on the Safeguard 4001 check stock.

SedonaOffice Check Form Number	Where the Check Prints on the 3-part check stock
CS04	Тор
CS05	Middle
CS06	Bottom

You may opt to purchase check stock where the check prints at the top, middle or bottom of the three-part check. On the last page of this document is an order form for purchasing the Safeguard 4001 check stock from our preferred provider. Your company may order check stock from another provider as long as the form is printed exactly to the specification of Safeguard form 4001.


Some of the custom forms were designed as a three-part check and some are a two-part check. Further, some of the custom forms were designed specifically for companies outside the United States. Samples of all available check printing forms are included in this document.

Note – the examples of the various check printing forms provided in this document are not to scale, so do not order check stock based upon these examples. You are able to print an actual sample of any of the available forms from the SedonaOffice/Accounts Payable/Print Checks option.

Sample Standard Check Forms


CS04 Form (Deluxe Top)

This three-part check prints the check at the top followed by a remittance in the middle and at the bottom.




CS05 Form (Deluxe Middle)

This three-part check prints a remittance at the top, the check in the middle, and another remittance at the bottom.



CS06 Form (Deluxe Bottom)


This three-part check prints a remittance at the top and the middle, followed by the check at the bottom.



Sample Custom Check Forms


CC01 Form

This two-part check was developed for a company in Canada and would only be used by companies operating in that country. On the bottom half of the check where the check amount is printed in words, CAD will automatically print after the amount, indicating the check is in Canadian currency.



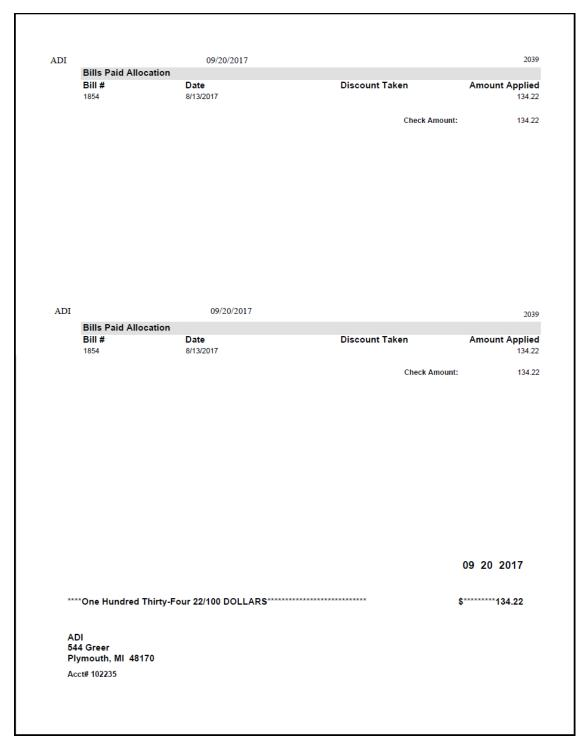
CC03 Form

This three-part check will print a remittance at the top and the middle, followed by the check at the bottom of the form.



CC04 Form

This three-part check will print a remittance at the top and the middle, followed by the check at the bottom of the form.



CC05 Form

This three-part check prints a remittance at the top, the check in the middle, and another remittance at the bottom.

8/13/2017 2754	506.55	506.55
Check: 2040 09/20/2017 ADI		506.55

FIVE HUNDRED SIX AND 55/100 DOLLARS*********	09/20/2017	
ADI 544 Greer Plymouth, MI 48170		
Acct# 102235		
8/13/2017 2754	506.55	506.55
Check: 2040 09/20/2017 ADI		506.55

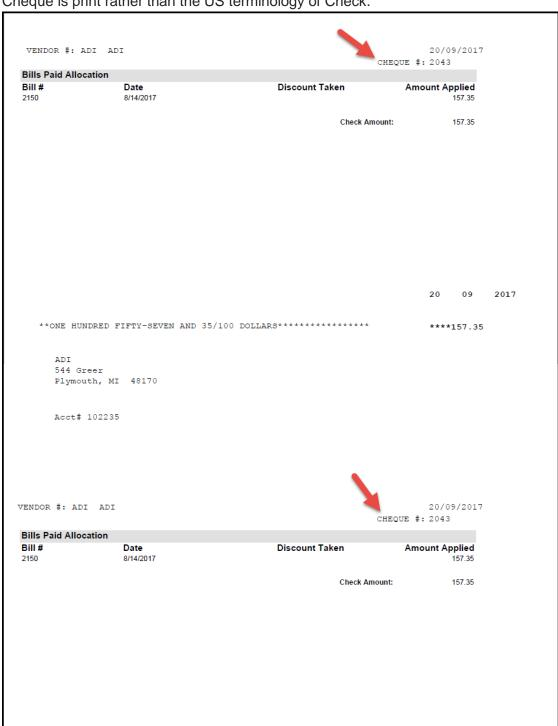
CC06 Form

This three-part check prints a remittance at the top, the check in the middle, and another remittance at the bottom.

```
8/14/2017 1836
                                   1,636.91
                                                     1,636.91
Check: 2041 09/20/2017 ADI
                                                  1,636.91
                                                      2041
                                            DATE 09-20-2017
                                                 MM DD YYYY
  ADI
544 Greer
     Plymouth, MI 48170
     Acct# 102235
                                  1,636.91
8/14/2017 1836
                                                     1,636.91
Check: 2041 09/20/2017 ADI
                                                  1,636.91
```

CC07 Form

This three-part check was developed for a company in Canada and would only be used by companies operating in that country. A remittance prints at the top, followed by the check in the middle, and a second remittance at the bottom of the form. On the remittances, the word Cheque is print rather than the US terminology of Check.




CC09 Form

This two-part check was developed for a company in Ireland and prints on size A4 paper and would only be used by companies operating in a country supporting this paper size.

```
544 Greer
 Plymouth, MI 48170
                                        2045
                                                                 20/09/2017
1381 8/15/2017 1,534.01
                                                                   1,534.01
                                                                   1,534.01
9/20/2017 Zero Zero One Five Three Four
  ADI
                                                            ****1,534.01
  544 Greer
 Plymouth, MI 48170
```

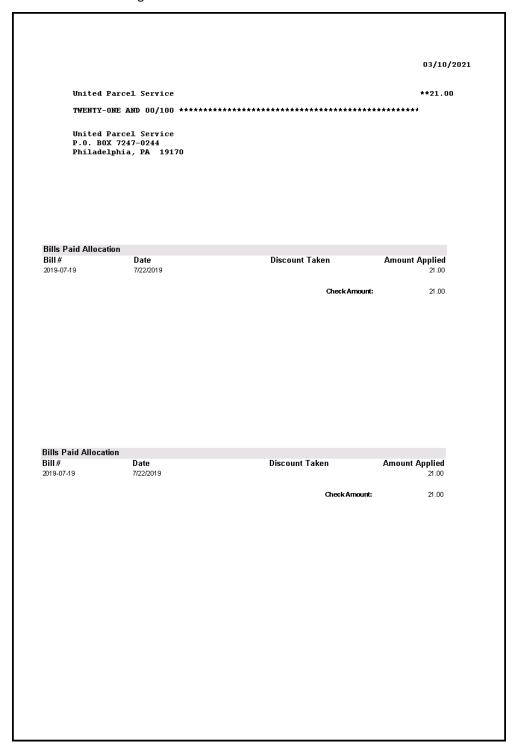
CC10 Form

This three-part check prints the check at the top, followed by a remittance in the middle and bottom of the form. This form is only available to SedonaOffice customers installed with version 6.1.55 and greater.



CC11 Form

This three-part check prints the check at the top followed by a remittance in the middle and at the bottom of the form. This form is only available to SedonaOffice customers installed with version 6.1.55 and greater.



Check Stock Ordering Form

